2018—2022 5-YEAR PROGRESS



2022

# ANNUAL INVESTMENT CONSULTANT SURVEY

## FOREWORD.

A word from the Diverse Asset Managers Initiative.

The Diverse Asset Managers Initiative appreciates that the annual survey, now five cycles in, has created a culture of regular diversity data reporting among a critical mass of investment consulting firms.

In five years, we have moved from "why does this matter?" phase, to a new era where we have complaints about the multiple and frequently discordant requests of companies for data. For those of us in the diversity business, that's good news.

Additional good news is that a few firms—Crewcial, Canterbury Consulting, and Cambridge—are doing the work, improving the diversity of their professional consulting and research staff and hopefully showing the benefits of that with respect to client satisfaction and performance.

The bad news is that most of the firms—and these are just the firms that report are anywhere from uninspiring to really terrible. Most firms just show no total progress; that is, they may have increases in women in senior consultant positions, and then decreases in people of color, or vice versa. Callan, Marquette, and Verus are examples of this sort of flat-line diversity.

Particularly distressing are Commonfund—given the diversity of their client base—and Wilshire, which led the field five years ago with a bold commitment to diversity. Clearly, they did not mean it. Other bad standouts include AndCo, RVK, and Segal Marco, who appear not even to be trying.

DAMI is grateful that so many others—IDiF, the Verus-led effort to at least try for harmonization in reporting, and of course, the Knight Foundation's funding of research—are in this fight.

The lamentable part is that it's still a fight—we have not reached the point where the majority of firms accept the fact that diversity means performance. It is not a trade-off.

Robert Raben, **Executive Director** 

## INTRODUCTION.

As a result of consultations with a variety of stakeholders in the realm of asset management, the Diverse Asset Managers Initiative (DAMI) has come to understand the particularly important role that investment consultants (ICs) play within the industry. Investment consulting firms have an outsized impact on whom a university, foundation, public pension, or corporation choose to manage their assets because they are often the sole source from which asset managers are interviewed by institutional investors. According to the most up-to-date data, diverse-owned firms are only managing some 1.4 percent of the roughly \$82 trillion in U.S. assets, which means we still have a lot of work left to do, in order to address the issue of underutilization of managers of color and women.

As such, through the continuation of this survey, DAMI hopes to gain a greater understanding of how diversity, equity, and inclusion principles are incorporated into investment consulting practices. With this information, DAMI, institutional investors, and investment consultants will be better positioned to implement strategies and tactics to transform the

asset management industry imploring leaders in this space to center the culture around diversity so as to reach optimal performance results.

DAMI intends to publish the results of this survey on an annual basis in order to establish a baseline set of recurring data to serve as the foundation for future progress. We thank the investment consultants who participated in this survey for their work and commitment to this cause, and we look forward to continuing to collaborate to the benefit of all actors in the asset management industry. Like all efforts, this survey is an instrument that will require changes over time that reflect precise and useful questions provided to us by participants and allies, as well as our own discovery of improved methods of collecting and displaying the data. We welcome your input.



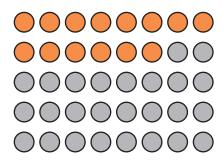
## **EXECUTIVE** SUMMARY.



The fifth annual DAMI Investment Consultant Survey focused on 40 of the largest investment consulting firms (ICs) to gain deeper insight into the representation of women and racial or ethnic minorities at the largest ICs in the United States. We analyzed not only their leadership internally, but also their inclusion of minority and women-owned asset management firms in their searches for clients. Additionally, the survey asked for information regarding the ICs record-keeping of diverse hires, both internally and in searches for clients. Specifically, the survey requested demographic data on each ICs staff (research and non-research), management, and search methodology.

#### HIRING PRACTICES

We requested responses from 40+ of the largest ICs in the U.S. & received full responses from 14.



The survey is voluntary and self-administered. Participating firms agreed to share their responses publicly through this report. We look forward to continuing to collaborate with the industry.

Those who were invited but did not respond to the survey include:

Aksia

**Cardinal Investment Advisors** 

LCG Associates, Inc.

**Hamilton Lane** 

Mercer

Monticello

**NFP Retirement** 

**Rocaton Investment Advisors** 

**Russell Investments** 

SageView Advisory Group

**TorreyCove** 

**UBS Institutional Consulting** 

We'd like to thank the following firms for **PARTICIPATING** 

AndCo

Callan LLC

**Cambridge Associates** 

Crewcial Partners, LLC

**Canterbury Consulting** 

Commonfund

**Marquette Associates** 

Meketa Investment Group

Multnomah Group

R.V. Kuhns & Associates, Inc.

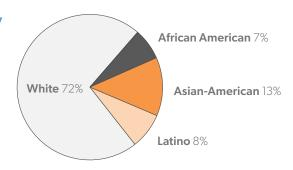
**Segal Marco Advisors** 

Wilshire Associates Incorporated

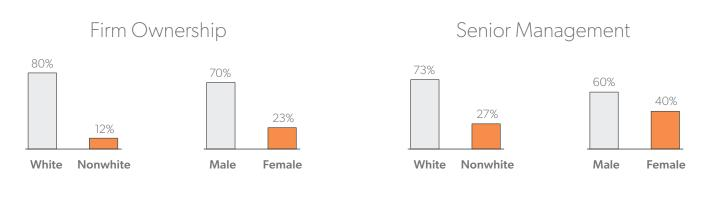
Willis Towers Watson

#### **MAIN FINDINGS**

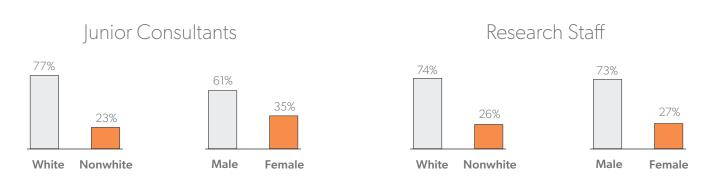
Investment consulting firms continue to reflect a lack of diversity in their ranks, particularly at the senior level. On average, the respondents' staffs remain overwhelmingly white:



Firm ownership also continues to be overwhelmingly male and white, though senior management shows slight progress in gender diversity (averages reflected):



As compared to last year's participants, this year's firms show less racial and gender diversity across their more junior staff.



<sup>\*</sup> Willis Towers Watson declined to provide demographic data for this survey.

## **KEY FINDINGS**



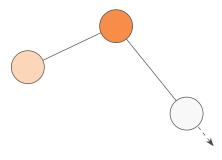
In a continuation of the theme of the last 5 years, firms still struggle with creating meaningful separation between their subjective definitions of emerging and the meaning of diversity. This allows the lines to be blurred when it comes to sourcing and retaining meaningful pipelines of talent that facilitate - rather than ostracize - diverse candidates.

#### **A DOWNTURN**

in firms' IC survey participation

This year, even with wider outreach to over 40 firms, we not only saw a lower participation than in 2020 - participation was at its lowest point since we first started conducting the survey. This conveys a deeply concerning trend that, according to a recent Knight Foundation study, suggests that leaders in the field recognize and acknowledge the reality that diversity leads to greater returns\* but were only willing to address the problem as a condition of external pressure, rather than because it's the right thing to do. Without reporting, firms are effectively exempt from accountability, choosing to bury their heads in the sand rather than meet their fiduciary duty.





#### A CONCERNING NEW TREND

for women entering the field

This year, we've recorded a concerning trend of women being included less and less in pools of junior staff hires, with several firms shifting to cohorts of entirely male-identifying junior consultants. Firms tend to be the most diverse at the most junior levels. This shift leaves a great deal of uncertainty for the near future of women entering the asset management industry as junior staff make their way into more senior positions.

## Hiring Practices

Firms in orange responded "yes."

We have an **HR department** that guides our firm's hiring practices. We have a written policy to interview women when we are hiring.

We have a written policy to interview a racially and/or ethnically diverse group of candidates when we are hiring.

- AndCo Consulting, LLC
- Callan LLC
- **Cambridge Associates**
- **Canterbury Consulting**
- Commonfund
- **Crewcial Partners, LLC**
- Marquette Associates, Inc.
- **Meketa Investment Group**
- **Multnomah Group**
- RVK. Inc.
- **Segal Marco Advisors**
- Verus Advisory, Inc.
- Willis Towers Watson (WTW)
- Wilshire Advisors LLC

- AndCo Consulting, LLC
- Callan LLC **Cambridge Associates Canterbury Consulting**
- Commonfund
- **Crewcial Partners, LLC**
- Marquette Associates, Inc.
- **Meketa Investment Group** Multnomah Group
- RVK, Inc. **Segal Marco Advisors**
- Verus Advisory, Inc.
- Willis Towers Watson (WTW)
- Wilshire Advisors LLC

- AndCo Consulting, LLC
- Callan LLC **Cambridge Associates Canterbury Consulting**
- Commonfund
- **Crewcial Partners, LLC**
- Marquette Associates, Inc.
- **Meketa Investment Group** Multnomah Group
- RVK, Inc. **Segal Marco Advisors**
- Verus Advisory, Inc. Willis Towers Watson (WTW)
- Wilshire Advisors LLC

We have a written policy to interview one or more women candidates for every available position.

- AndCo Consulting, LLC
- Callan LLC

**Cambridge Associates Canterbury Consulting** 

Commonfund

Crewcial Partners, LLC

Marquette Associates, Inc.

**Meketa Investment Group** 

Multnomah Group

RVK, Inc.

**Segal Marco Advisors** 

Verus Advisory, Inc.

Willis Towers Watson (WTW)

Wilshire Advisors LLC

## Hiring Practices

Firms in orange responded "yes."

We advertise job openings with diverse networks.

- AndCo Consulting, LLC
- Callan LLC
- **Cambridge Associates**
- **Canterbury Consulting**
- Commonfund
- **Crewcial Partners, LLC**
- Marquette Associates, Inc.
- **Meketa Investment Group**
- **Multnomah Group**
- RVK, Inc.
- **Segal Marco Advisors**
- Verus Advisory, Inc.
- Willis Towers Watson (WTW)
- Wilshire Advisors LLC

We have a written policy to interview one or more minority candidates for every available position.

- AndCo Consulting, LLC
- Callan LLC

**Cambridge Associates** 

**Canterbury Consulting** 

Commonfund

Crewcial Partners, LLC

- Marquette Associates, Inc.
- **Meketa Investment Group** Multnomah Group
- RVK, Inc.

**Segal Marco Advisors** 

Verus Advisory, Inc.

Willis Towers Watson (WTW)

Wilshire Advisors LLC

We do not have written policies to review racially and/or ethnically diverse groups, women or minorities, but we are in the process of developing these policies for implementation within the next 12 months.

AndCo Consulting, LLC

Callan LLC

**Cambridge Associates** 

**Canterbury Consulting** 

Commonfund

Crewcial Partners, LLC

Marquette Associates, Inc.

**Meketa Investment Group** 

Multnomah Group

RVK, Inc.

**Segal Marco Advisors** 

Verus Advisory, Inc.

Willis Towers Watson (WTW)

Wilshire Advisors LLC

Does your firm have **formal elements** of Diversity, Equity & Inclusion in the performance reviews of its Management, Consultants, and Research Staff?



AndCo Consulting, LLC

- Callan LLC
- **Cambridge Associates**

**Canterbury Consulting** 

Commonfund

- Crewcial Partners, LLC
- Marquette Associates, Inc.

**Meketa Investment Group** 

**Multnomah Group** RVK, Inc.

**Segal Marco Advisors** 

Verus Advisory, Inc.

Willis Towers Watson (WTW)

Wilshire Advisors LLC

Is diverse manager sourcing and selection a part of the performance review?

- Callan LLC
- **Meketa Investment Group**
- **Cambridge Associates**
- **Crewcial Partners, LLC**
- **Segal Marco Advisors**

Is Management, Consultant, and Research Staff performance with respect to DEI tied to compensation?

Crewcial Partners, LLC

Marquette Associates, Inc.

- Callan LLC
- **Cambridge Associates**
- **Meketa Investment Group** 
  - **Segal Marco Advisors** 
    - **Willis Towers Watson**

 Willis Towers Watson Marquette Associates, Inc.

## Investment Manager Review Practices

Firms in orange responded "yes."

Does your firm have an emerging manager program?

Does your firm have an open-door policy for managers who reach out to the firm?

Does your firm have databases that identify emerging, women and minority firms?

- AndCo Consulting, LLC
- Callan LLC

**Cambridge Associates Canterbury Consulting** 

Commonfund

Crewcial Partners, LLC Marquette Associates, Inc.

- **Meketa Investment Group** Multnomah Group
- RVK, Inc.
- **Segal Marco Advisors**
- Verus Advisory, Inc. Willis Towers Watson (WTW) Wilshire Advisors LLC

- AndCo Consulting, LLC
- Callan LLC
- **Cambridge Associates Canterbury Consulting**
- Commonfund
- **Crewcial Partners, LLC**
- Marquette Associates, Inc.
- **Meketa Investment Group**
- Multnomah Group
- RVK, Inc.
- **Segal Marco Advisors**
- Verus Advisory, Inc.
- Willis Towers Watson (WTW)
- Wilshire Advisors LLC

- AndCo Consulting, LLC
- Callan LLC
- **Cambridge Associates Canterbury Consulting**
- Commonfund
- Crewcial Partners, LLC
- Marquette Associates, Inc.
- **Meketa Investment Group Multnomah Group**
- RVK. Inc.
- **Segal Marco Advisors**
- Verus Advisory, Inc.
- Willis Towers Watson (WTW)
- Wilshire Advisors LLC

Is it a formal designation in your research and manager criteria and selection practice?

- Callan LLC
- **Meketa Investment Group**
- RVK, Inc.
- **Segal Marco Advisors**
- Verus Advisory, Inc.

## Investment Manager Review Practices

Firms in orange responded "yes."

Does your firm have a diverse manager program?

- AndCo Consulting, LLC
- Callan LLC
- **Cambridge Associates Canterbury Consulting**
- Commonfund
- **Crewcial Partners, LLC**
- Marquette Associates, Inc.
- **Meketa Investment Group Multnomah Group**
- RVK, Inc.
- **Segal Marco Advisors**
- Verus Advisory, Inc.
- Willis Towers Watson (WTW)
- Wilshire Advisors LLC

Does your firm formally distinguish between emerging and diverse managers?

- AndCo Consulting, LLC
- Callan LLC
- **Cambridge Associates Canterbury Consulting**
- Commonfund
- **Crewcial Partners, LLC**
- Marquette Associates, Inc.
- **Meketa Investment Group Multnomah Group**
- RVK, Inc.
- **Segal Marco Advisors**
- Verus Advisory, Inc.
- Willis Towers Watson (WTW)
- Wilshire Advisors LLC

When your firm is conducting a search for a client, does your firm consider the Rooney Rule\*?

- AndCo Consulting, LLC
- Callan LLC **Cambridge Associates Canterbury Consulting**
- Commonfund Crewcial Partners, LLC
- Marquette Associates, Inc.
- **Meketa Investment Group Multnomah Group**
- RVK, Inc. **Segal Marco Advisors**

Verus Advisory, Inc.

Willis Towers Watson (WTW)

Wilshire Advisors LLC

Is it a formal designation in your research and manager criteria and selection practice?

- AndCo Consulting, LLC
- Callan LLC
- **Cambridge Associates**
- Commonfund
- **Crewcial Partners, LLC**
- Marquette Associates, Inc.

- **Meketa Investment Group**
- RVK, Inc.
- **Segal Marco Advisors**
- Verus Advisory, Inc. Willis Towers Watson (WTW)
- Wilshire Advisors LLC

\*The Rooney Rule is the practice of interviewing at least one qualified diverse-owned firm for every open asset manager slot.

## Investment Manager Review Practices

Firms in orange responded "yes."

Do you have clients with mandates for emerging manager allocation?

- AndCo Consulting, LLC
- Callan LLC
- **Cambridge Associates**
- **Canterbury Consulting** Commonfund Crewcial Partners, LLC
- Marquette Associates, Inc.
- **Meketa Investment Group** Multnomah Group
- RVK, Inc.
- **Segal Marco Advisors**
- Verus Advisory, Inc. Willis Towers Watson (WTW)
- Wilshire Advisors LLC

Do you have clients with mandates for diverse asset manager allocations?

- AndCo Consulting, LLC
- Callan LLC
- **Cambridge Associates**
- **Canterbury Consulting**
- Commonfund
- Crewcial Partners, LLC
- Marquette Associates, Inc.
- **Meketa Investment Group** Multnomah Group
- RVK. Inc.
- **Segal Marco Advisors**
- Verus Advisory, Inc.
- Willis Towers Watson (WTW)
- Wilshire Advisors LLC

Does your firm annually host events specifically targeting diverse managers?

- AndCo Consulting, LLC
- Callan LLC

**Cambridge Associates** 

- **Canterbury Consulting**
- Commonfund
- **Crewcial Partners, LLC**
- Marquette Associates, Inc.
- **Meketa Investment Group Multnomah Group** RVK, Inc.
- **Segal Marco Advisors**
- Verus Advisory, Inc. Willis Towers Watson (WTW)
- Wilshire Advisors LLC

Does your firm annually participate in events specifically targeted to diverse managers?

- AndCo Consulting, LLC
- Callan LLC
- **Cambridge Associates**
- **Canterbury Consulting**
- Commonfund
  - Crewcial Partners, LLC
- Marquette Associates, Inc.

- **Meketa Investment Group Multnomah Group**
- RVK, Inc.
- **Segal Marco Advisors**
- Verus Advisory, Inc.
- Willis Towers Watson (WTW)
- Wilshire Advisors LLC

## Investment Manager Review Practices

Firms in orange responded "yes."

Does your firm participate in conferences sponsored by trade associations/organizations that work with women and minorities seeking to enter and/or advance in the investment industry?

- AndCo Consulting, LLC
- Callan LLC
- **Cambridge Associates**
- **Canterbury Consulting**
- Commonfund
- Crewcial Partners, LLC
- Marquette Associates, Inc.

- **Meketa Investment Group**
- **Multnomah Group**
- RVK, Inc.
- **Segal Marco Advisors**
- Verus Advisory, Inc.
- Willis Towers Watson (WTW)
- Wilshire Advisors LLC

Does your firm meet at least once a year with **trade associations** that promote the interests of women and minority asset managers?

- AndCo Consulting, LLC
- Callan LLC
- **Cambridge Associates** 
  - **Canterbury Consulting**
- Commonfund

•

- **Crewcial Partners, LLC**
- Marquette Associates, Inc.

- **Meketa Investment Group**
- **Multnomah Group**
- RVK, Inc.
- **Segal Marco Advisors**
- Verus Advisory, Inc.
- Willis Towers Watson (WTW)
- Wilshire Advisors LLC

## We Keep Track of...

Firms in orange responded "yes."

How many were **interviewed**.

- AndCo Consulting, LLC
- Callan LLC
- **Cambridge Associates**
- **Canterbury Consulting**
- Commonfund
- **Crewcial Partners, LLC**
- Marquette Associates, Inc.
- **Meketa Investment Group**
- **Multnomah Group**
- RVK, Inc.
- **Segal Marco Advisors**
- Verus Advisory, Inc.
- Willis Towers Watson (WTW)
- Wilshire Advisors LLC

How many were finalists.

- AndCo Consulting, LLC
- Callan LLC
- **Cambridge Associates**
- **Canterbury Consulting**
- Commonfund
- **Crewcial Partners, LLC**
- Marquette Associates, Inc.
- **Meketa Investment Group** Multnomah Group
- RVK, Inc.
- **Segal Marco Advisors**
- Verus Advisory, Inc.
- Willis Towers Watson (WTW)
- Wilshire Advisors LLC

How many were hired.

- AndCo Consulting, LLC
- Callan LLC
- Cambridge Associates
- **Canterbury Consulting**
- Commonfund
- **Crewcial Partners, LLC**
- Marquette Associates, Inc.
- **Meketa Investment Group** Multnomah Group
- RVK, Inc.
- **Segal Marco Advisors**
- Verus Advisory, Inc.
- Willis Towers Watson (WTW)
- Wilshire Advisors LLC

These metrics include gender and race/ethnicity.

- AndCo Consulting, LLC
- Callan LLC
- **Cambridge Associates Canterbury Consulting**
- Commonfund
- Crewcial Partners, LLC
- Marquette Associates, Inc.

- **Meketa Investment Group** Multnomah Group
- RVK, Inc.
- **Segal Marco Advisors**
- Verus Advisory, Inc.

Willis Towers Watson (WTW)

Wilshire Advisors LLC

## Tracking Technology

Firms in orange responded "yes."

Does your firm have systems or technology to track and monitor incoming inquiry from all investment managers, including diverse managers?

AndCo Consulting, LLC Callan LLC **Cambridge Associates Canterbury Consulting** Commonfund

- **Crewcial Partners, LLC**
- Marquette Associates, Inc.

Meketa Investment Group **Multnomah Group** RVK, Inc.

- **Segal Marco Advisors**
- Verus Advisory, Inc. Willis Towers Watson (WTW) Wilshire Advisors LLC

Does your firm track all the meetings it takes with managers?

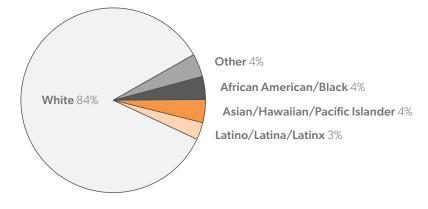
- AndCo Consulting, LLC
- Callan LLC **Cambridge Associates Canterbury Consulting**
- Commonfund
- **Crewcial Partners, LLC**
- Marquette Associates, Inc.

- **Meketa Investment Group** Multnomah Group
- RVK, Inc.
- **Segal Marco Advisors**
- Verus Advisory, Inc.
- Willis Towers Watson (WTW) Wilshire Advisors LLC

## AndCo Consulting, LLC

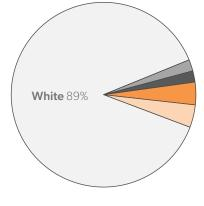
#### **RACIAL REPRESENTATION**

Across Entire Staff



## **RACIAL REPRESENTATION**

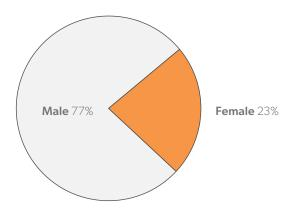
Consulting/Research Staff Only



Other 2% African American/Black 2% Asian/Hawaiian/Pacific Islander 4% Latino/Latina/Latinx 3%

### **GENDER REPRESENTATION**

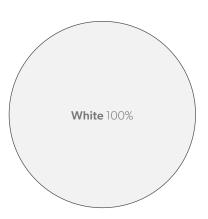
in Ownership



## AndCo Consulting, LLC

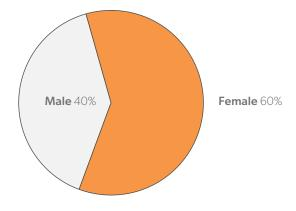
#### **RACIAL REPRESENTATION**

in Ownership



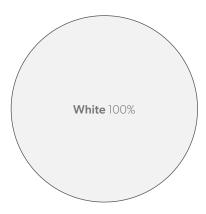
#### **GENDER REPRESENTATION**

in Senior Management



#### **RACIAL REPRESENTATION**

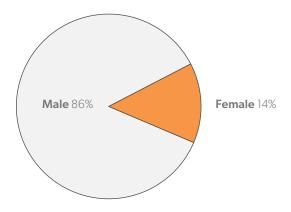
in Senior Management



## AndCo Consulting, LLC

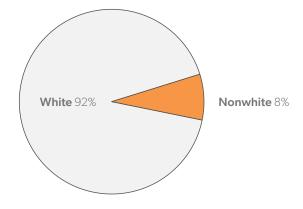
#### **GENDER REPRESENTATION**

in Senior Consultants



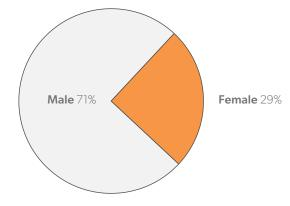
#### **RACIAL REPRESENTATION**

in Senior Consultants



#### **GENDER REPRESENTATION**

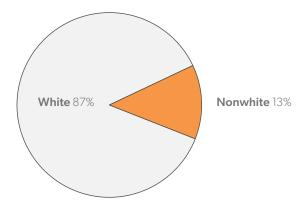
in Junior Consultants



## AndCo Consulting, LLC

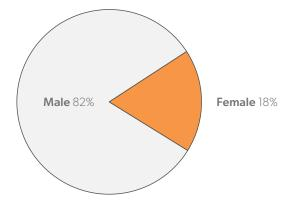
#### **RACIAL REPRESENTATION**

in Junior Consultants



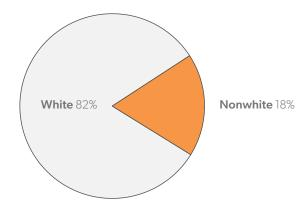
#### **GENDER REPRESENTATION**

in Research Staff



#### **RACIAL REPRESENTATION**

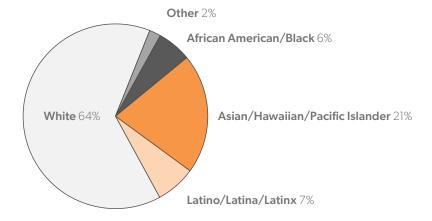
in Research Staff



## Callan LLC

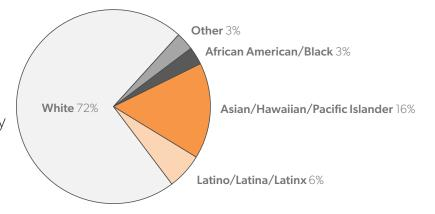
#### **RACIAL REPRESENTATION**

Across Entire Staff



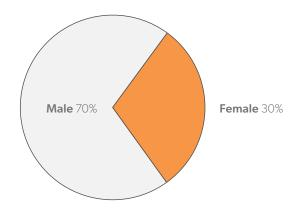
#### **RACIAL REPRESENTATION**

Consulting/Research Staff Only



#### **GENDER REPRESENTATION**

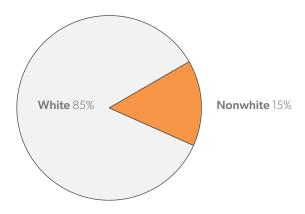
in Ownership



## Callan LLC

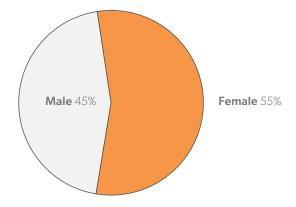
#### **RACIAL REPRESENTATION**

in Ownership



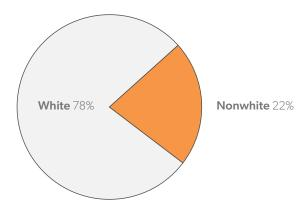
#### **GENDER REPRESENTATION**

in Senior Management



#### **RACIAL REPRESENTATION**

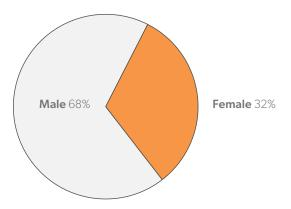
in Senior Management



## Callan LLC

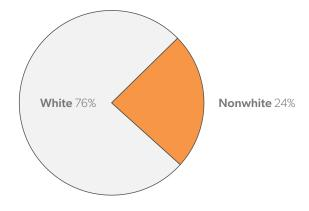
#### **GENDER REPRESENTATION**

in Senior Consultants



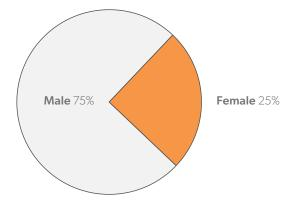
#### **RACIAL REPRESENTATION**

in Senior Consultants



#### **GENDER REPRESENTATION**

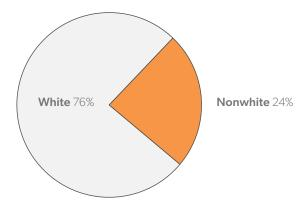
in Junior Consultants



## Callan LLC

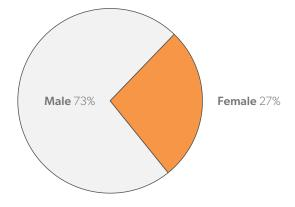
#### **RACIAL REPRESENTATION**

in Junior Consultants



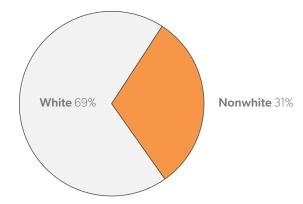
#### **GENDER REPRESENTATION**

in Research Staff



#### **RACIAL REPRESENTATION**

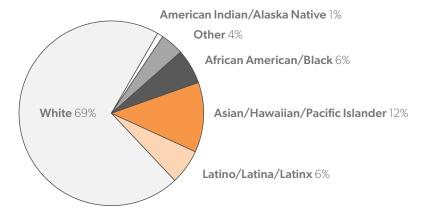
in Research Staff



## Cambridge Associates

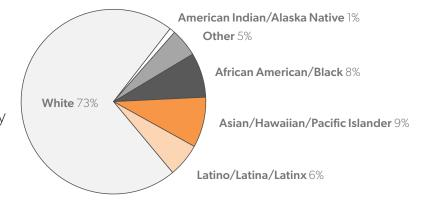
#### **RACIAL REPRESENTATION**

Across Entire Staff



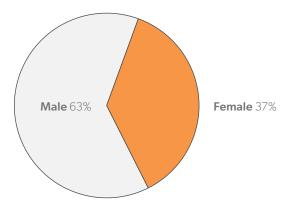
#### **RACIAL REPRESENTATION**

Consulting/Research Staff Only



#### **GENDER REPRESENTATION**

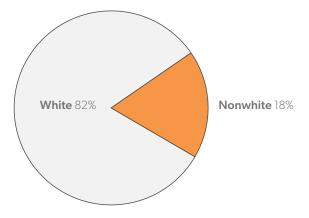
in Ownership



## Cambridge Associates

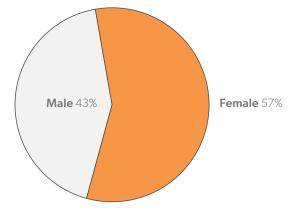
#### **RACIAL REPRESENTATION**

in Ownership



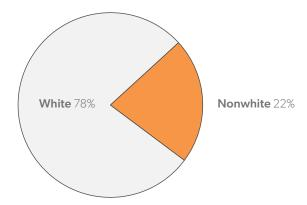
#### **GENDER REPRESENTATION**

in Senior Management



#### **RACIAL REPRESENTATION**

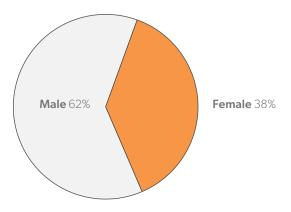
in Senior Management



## Cambridge Associates

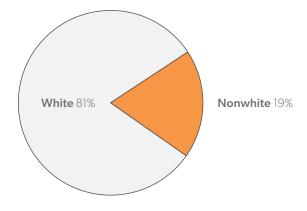
#### **GENDER REPRESENTATION**

in Senior Consultants



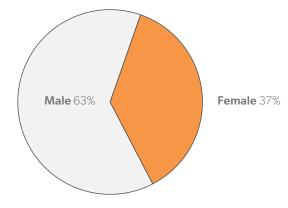
#### **RACIAL REPRESENTATION**

in Senior Consultants



#### **GENDER REPRESENTATION**

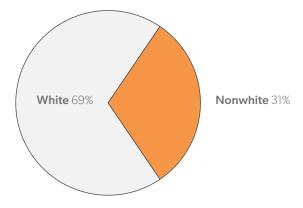
in Junior Consultants



## Cambridge Associates

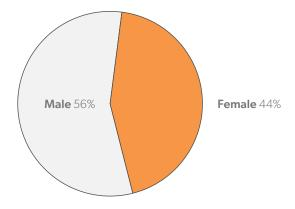
#### **RACIAL REPRESENTATION**

in Junior Consultants



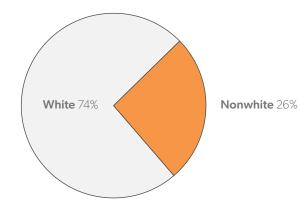
#### **GENDER REPRESENTATION**

in Research Staff



#### **RACIAL REPRESENTATION**

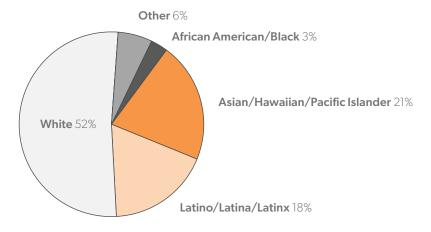
in Research Staff



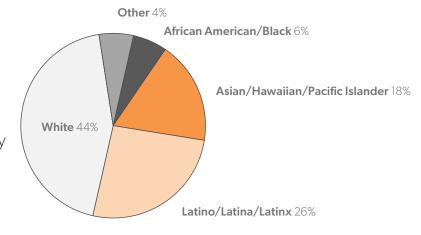
## Canterbury Consulting

**RACIAL REPRESENTATION** 

Across Entire Staff

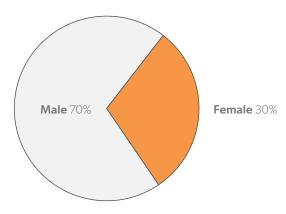


**RACIAL REPRESENTATION** Consulting/Research Staff Only



**GENDER REPRESENTATION** 

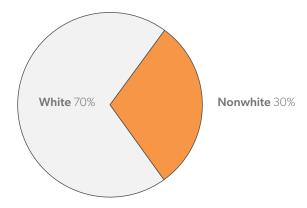
in Ownership



# Canterbury Consulting

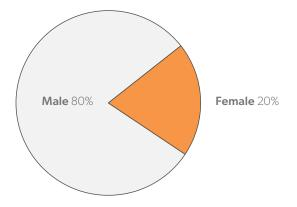
#### **RACIAL REPRESENTATION**

in Ownership



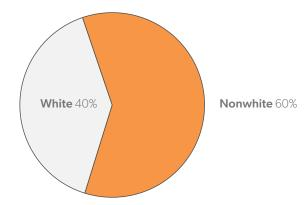
#### **GENDER REPRESENTATION**

in Senior Management



#### **RACIAL REPRESENTATION**

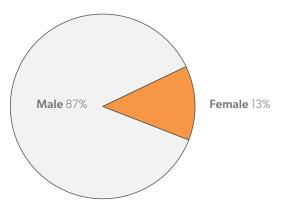
in Senior Management



## Canterbury Consulting

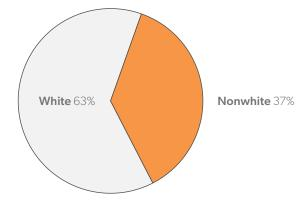
#### **GENDER REPRESENTATION**

in Senior Consultants



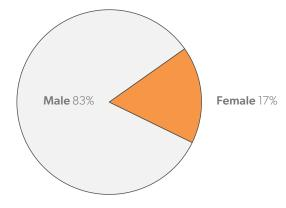
#### **RACIAL REPRESENTATION**

in Senior Consultants



#### **GENDER REPRESENTATION**

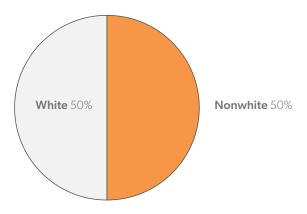
in Junior Consultants



# Canterbury Consulting

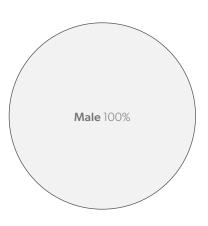
#### **RACIAL REPRESENTATION**

in Junior Consultants



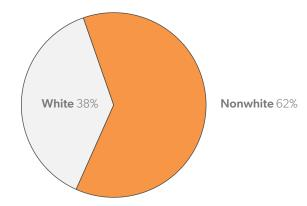
#### **GENDER REPRESENTATION**

in Research Staff



#### **RACIAL REPRESENTATION**

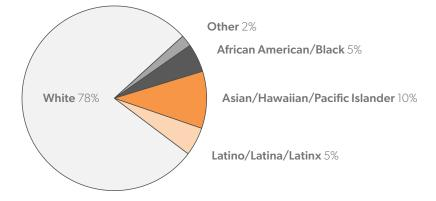
in Research Staff



## Commonfund

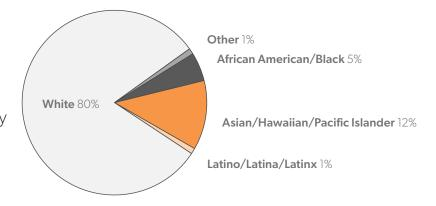
#### **RACIAL REPRESENTATION**

Across Entire Staff



#### **RACIAL REPRESENTATION**

Consulting/Research Staff Only



#### **GENDER REPRESENTATION**

in Ownership

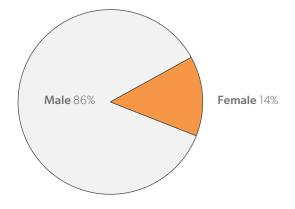
## Commonfund

#### **RACIAL REPRESENTATION**

in Ownership

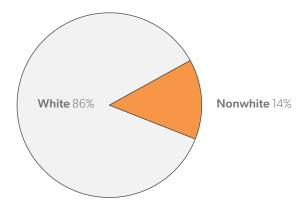
#### **GENDER REPRESENTATION**

in Senior Management



#### **RACIAL REPRESENTATION**

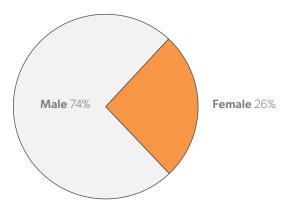
in Senior Management



## Commonfund

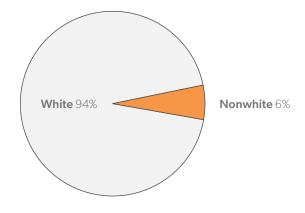
#### **GENDER REPRESENTATION**

in Senior Consultants



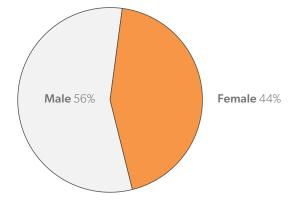
#### **RACIAL REPRESENTATION**

in Senior Consultants



#### **GENDER REPRESENTATION**

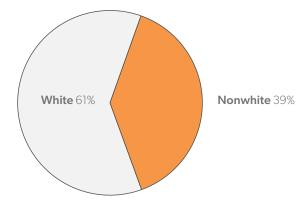
in Junior Consultants



## Commonfund

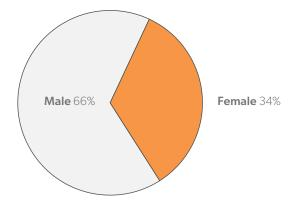
#### **RACIAL REPRESENTATION**

in Junior Consultants



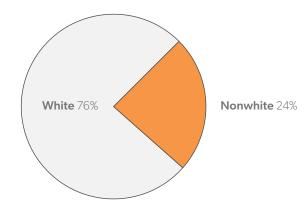
#### **GENDER REPRESENTATION**

in Research Staff



#### **RACIAL REPRESENTATION**

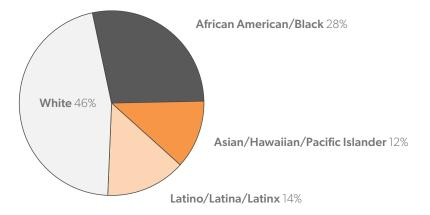
in Research Staff



## Crewcial Partners, LLC

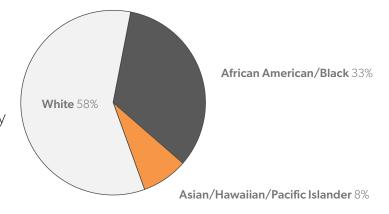
#### **RACIAL REPRESENTATION**

Across Entire Staff



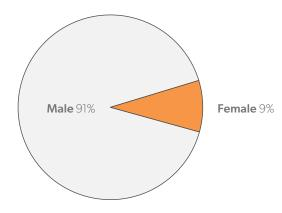
#### **RACIAL REPRESENTATION**

Consulting/Research Staff Only



#### **GENDER REPRESENTATION**

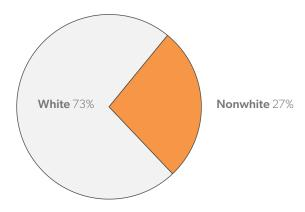
in Ownership



## Crewcial Partners, LLC

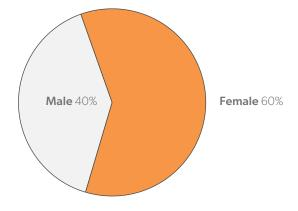
#### **RACIAL REPRESENTATION**

in Ownership



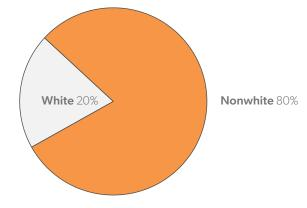
#### **GENDER REPRESENTATION**

in Senior Management



#### **RACIAL REPRESENTATION**

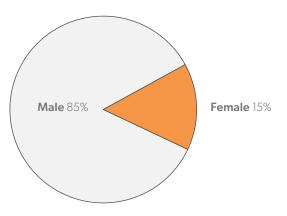
in Senior Management



## Crewcial Partners, LLC

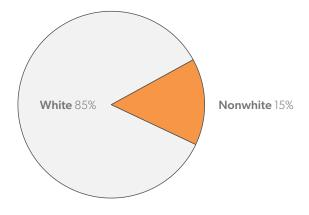
#### **GENDER REPRESENTATION**

in Senior Consultants

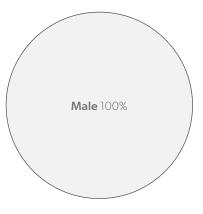


### **RACIAL REPRESENTATION**

in Senior Consultants



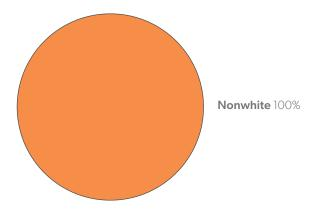
### **GENDER REPRESENTATION**



## Crewcial Partners, LLC

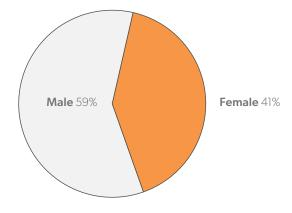


in Junior Consultants

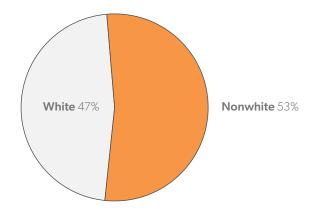


## **GENDER REPRESENTATION**

in Research Staff



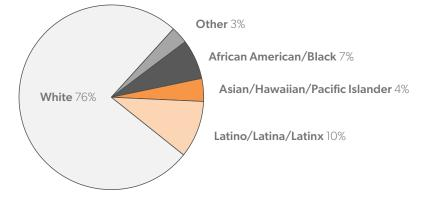
## **RACIAL REPRESENTATION**



Marquette Associates, Inc.

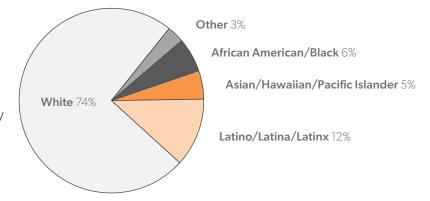
#### **RACIAL REPRESENTATION**

Across Entire Staff

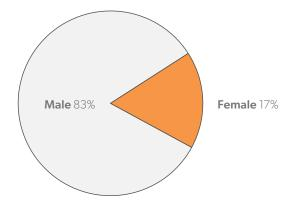


## **RACIAL REPRESENTATION**

Consulting/Research Staff Only



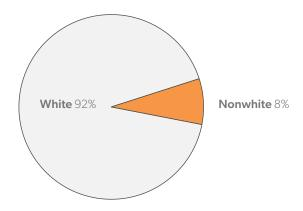
## **GENDER REPRESENTATION**



## Marquette Associates, Inc.

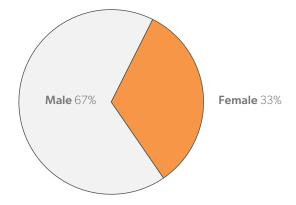
### **RACIAL REPRESENTATION**

in Ownership

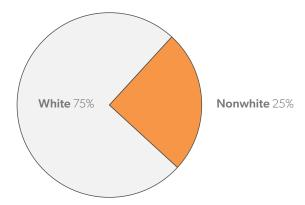


## **GENDER REPRESENTATION**

in Senior Management



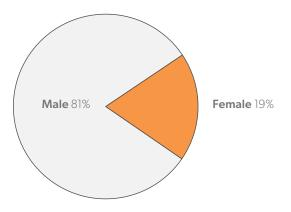
### **RACIAL REPRESENTATION**



## Marquette Associates, Inc.

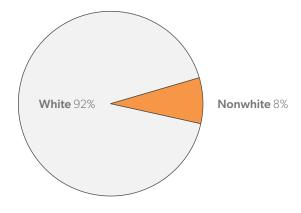
#### **GENDER REPRESENTATION**

in Senior Consultants

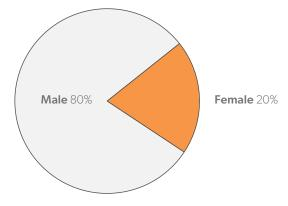


### **RACIAL REPRESENTATION**

in Senior Consultants



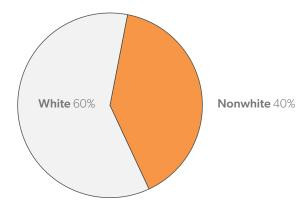
### **GENDER REPRESENTATION**



## Marquette Associates, Inc.

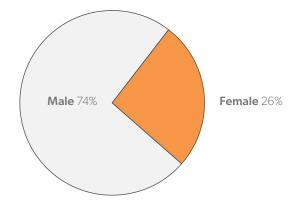


in Junior Consultants

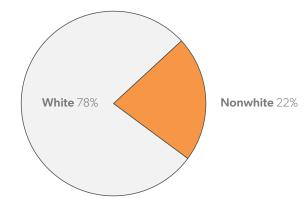


## **GENDER REPRESENTATION**

in Research Staff



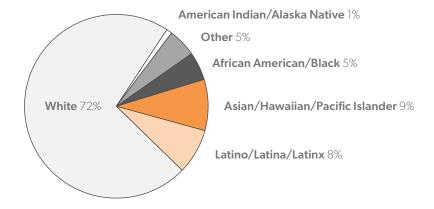
#### **RACIAL REPRESENTATION**



## Meketa Investment Group

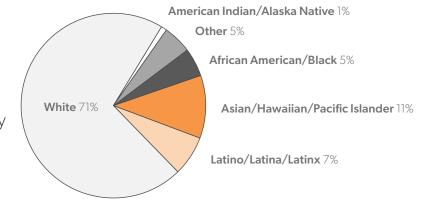
### **RACIAL REPRESENTATION**

Across Entire Staff

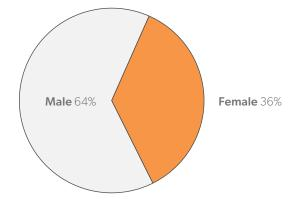


## **RACIAL REPRESENTATION**

Consulting/Research Staff Only



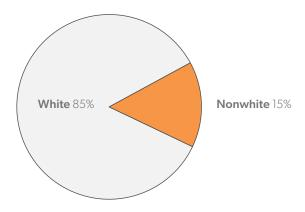
## **GENDER REPRESENTATION**



## Meketa Investment Group

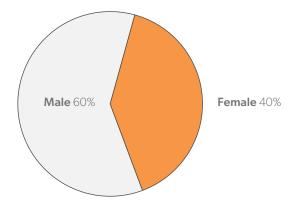
#### **RACIAL REPRESENTATION**

in Ownership

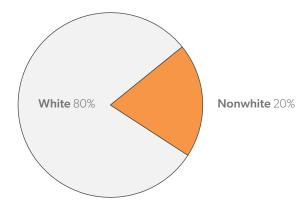


## **GENDER REPRESENTATION**

in Senior Management



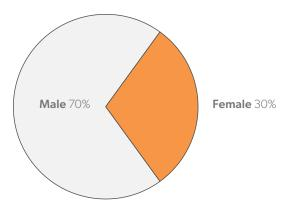
## **RACIAL REPRESENTATION**



## Meketa Investment Group

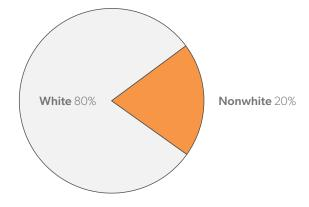
#### **GENDER REPRESENTATION**

in Senior Consultants

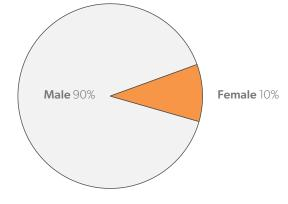


### **RACIAL REPRESENTATION**

in Senior Consultants



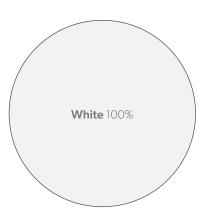
### **GENDER REPRESENTATION**



## Meketa Investment Group

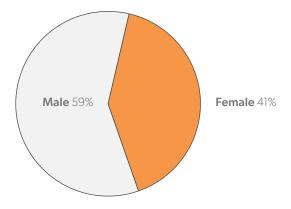
#### **RACIAL REPRESENTATION**

in Junior Consultants

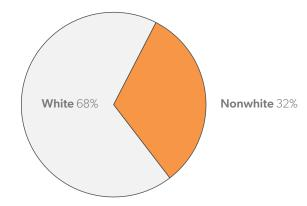


### **GENDER REPRESENTATION**

in Research Staff



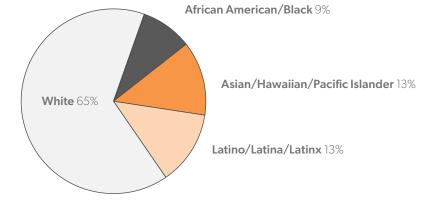
## **RACIAL REPRESENTATION**



## Multnomah Group

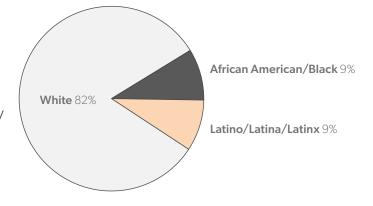
### **RACIAL REPRESENTATION**

Across Entire Staff

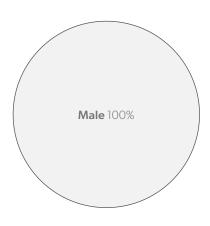


## **RACIAL REPRESENTATION**

Consulting/Research Staff Only



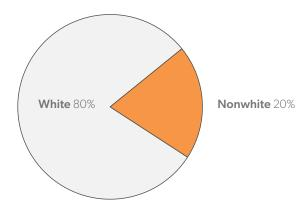
#### **GENDER REPRESENTATION**



## Multnomah Group

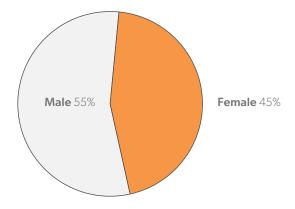
#### **RACIAL REPRESENTATION**

in Ownership

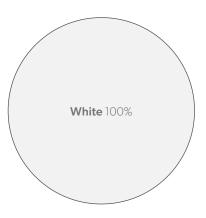


## **GENDER REPRESENTATION**

in Senior Management



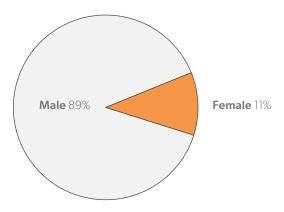
## **RACIAL REPRESENTATION**



## Multnomah Group

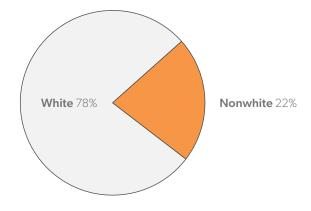
## **GENDER REPRESENTATION**

in Senior Consultants

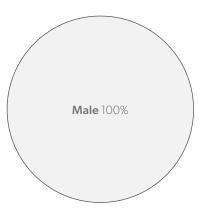


### **RACIAL REPRESENTATION**

in Senior Consultants



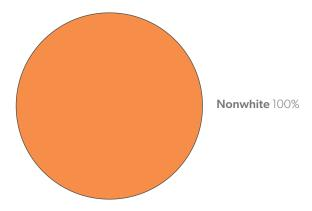
### **GENDER REPRESENTATION**



## Multnomah Group

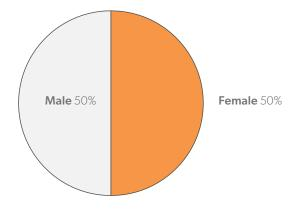


in Junior Consultants

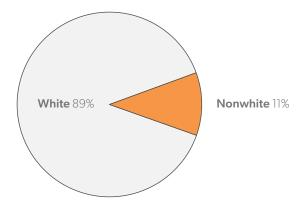


## **GENDER REPRESENTATION**

in Research Staff



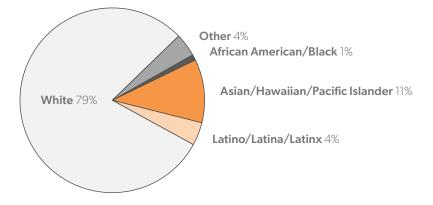
## **RACIAL REPRESENTATION**



RVK, Inc.

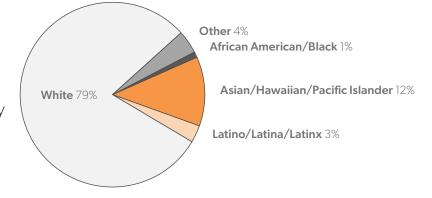
#### **RACIAL REPRESENTATION**

Across Entire Staff

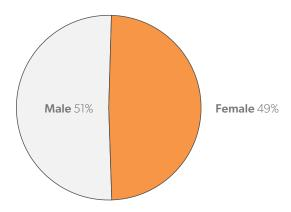


## **RACIAL REPRESENTATION**

Consulting/Research Staff Only



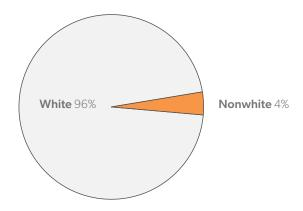
#### **GENDER REPRESENTATION**



## RVK, Inc.

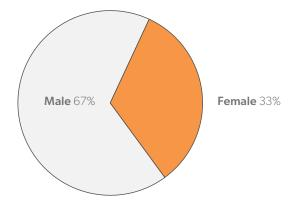
## **RACIAL REPRESENTATION**

in Ownership

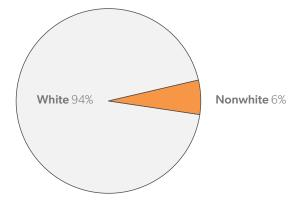


## **GENDER REPRESENTATION**

in Senior Management



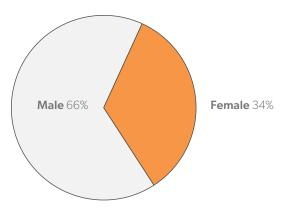
## **RACIAL REPRESENTATION**



## RVK, Inc.

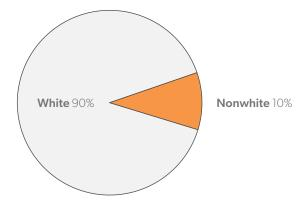
## **GENDER REPRESENTATION**

in Senior Consultants

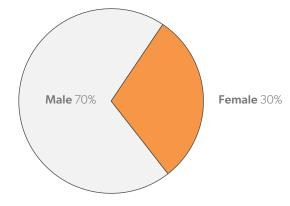


### **RACIAL REPRESENTATION**

in Senior Consultants



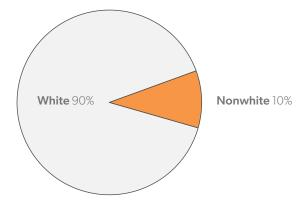
### **GENDER REPRESENTATION**



## RVK, Inc.

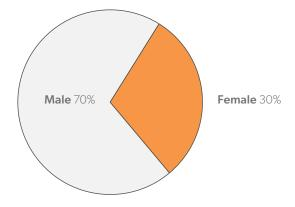
### **RACIAL REPRESENTATION**

in Junior Consultants

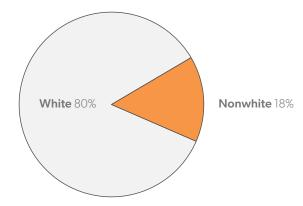


## **GENDER REPRESENTATION**

in Research Staff



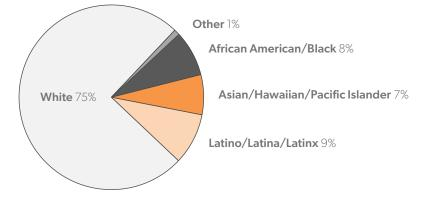
## **RACIAL REPRESENTATION**



## Segal Marco Advisors

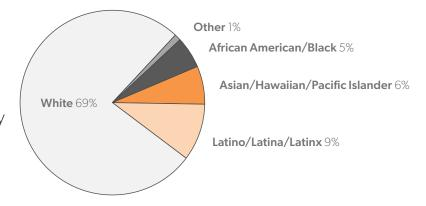
## **RACIAL REPRESENTATION**

Across Entire Staff

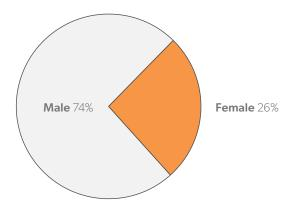


## **RACIAL REPRESENTATION**

Consulting/Research Staff Only



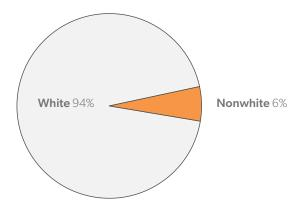
#### **GENDER REPRESENTATION**



## Segal Marco Advisors

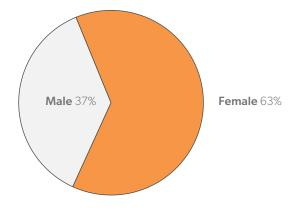
#### **RACIAL REPRESENTATION**

in Ownership

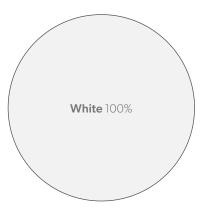


## **GENDER REPRESENTATION**

in Senior Management



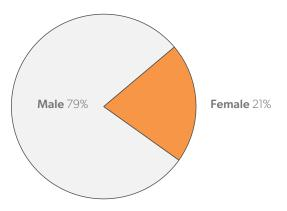
## **RACIAL REPRESENTATION**



# Segal Marco Advisors

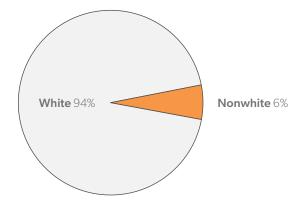
### **GENDER REPRESENTATION**

in Senior Consultants

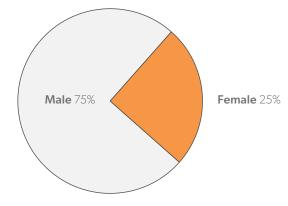


### **RACIAL REPRESENTATION**

in Senior Consultants



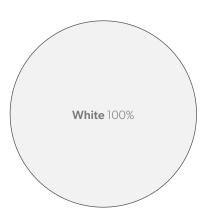
### **GENDER REPRESENTATION**



## Segal Marco Advisors

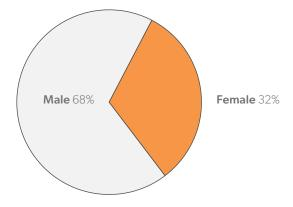
#### **RACIAL REPRESENTATION**

in Junior Consultants

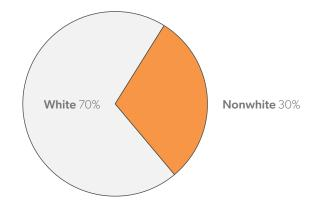


## **GENDER REPRESENTATION**

in Research Staff



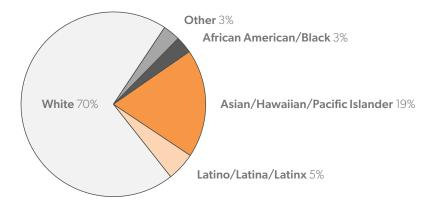
## **RACIAL REPRESENTATION**



Verus Advisory, Inc.

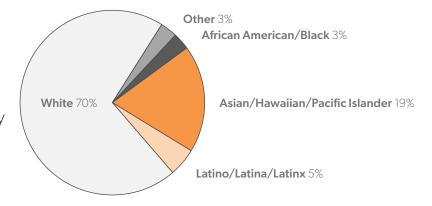
#### **RACIAL REPRESENTATION**

Across Entire Staff

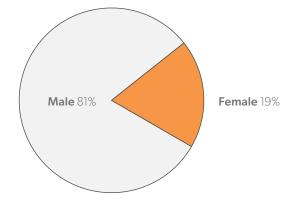


## **RACIAL REPRESENTATION**

Consulting/Research Staff Only



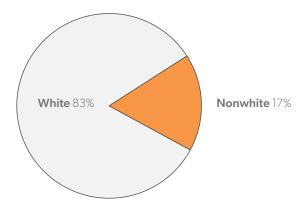
## **GENDER REPRESENTATION**



## Verus Advisory, Inc.

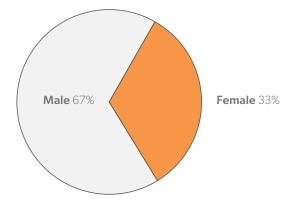
## **RACIAL REPRESENTATION**

in Ownership

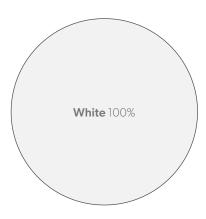


### **GENDER REPRESENTATION**

in Senior Management



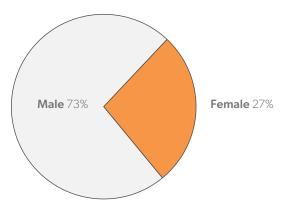
## **RACIAL REPRESENTATION**



## Verus Advisory, Inc.

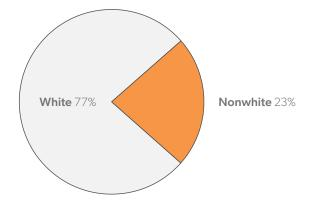
#### **GENDER REPRESENTATION**

in Senior Consultants

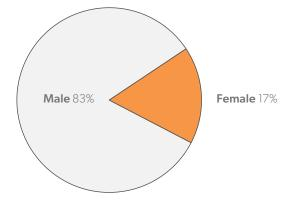


### **RACIAL REPRESENTATION**

in Senior Consultants



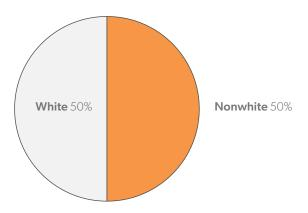
### **GENDER REPRESENTATION**



## Verus Advisory, Inc.

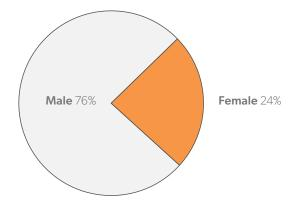


in Junior Consultants

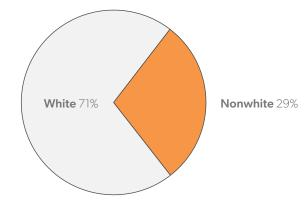


### **GENDER REPRESENTATION**

in Research Staff



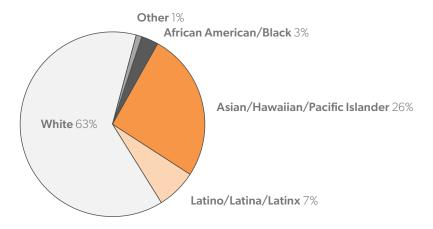
## **RACIAL REPRESENTATION**



## Wilshire Advisors LLC

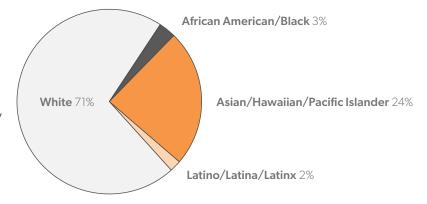
#### **RACIAL REPRESENTATION**

Across Entire Staff

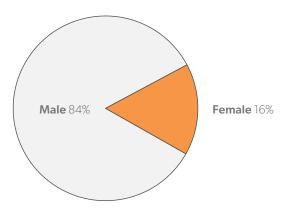


## **RACIAL REPRESENTATION**

Consulting/Research Staff Only



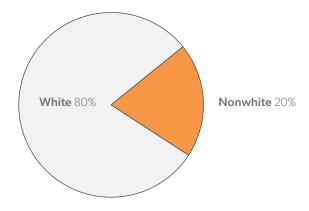
### **GENDER REPRESENTATION**



## Wilshire Advisors LLC

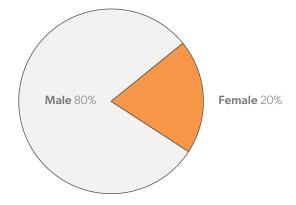
### **RACIAL REPRESENTATION**

in Ownership

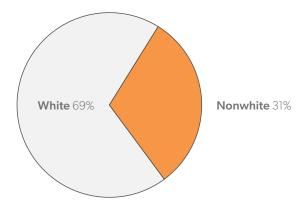


### **GENDER REPRESENTATION**

in Senior Management



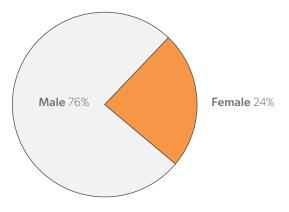
## **RACIAL REPRESENTATION**



## Wilshire Advisors LLC

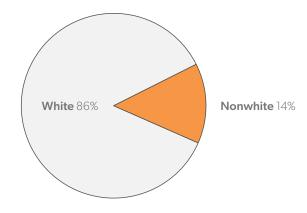
### **GENDER REPRESENTATION**

in Senior Consultants

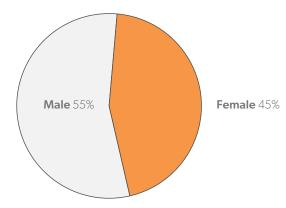


### **RACIAL REPRESENTATION**

in Senior Consultants



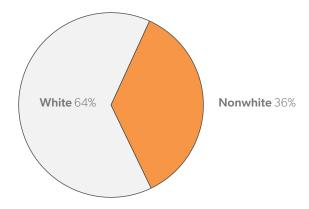
### **GENDER REPRESENTATION**



## Wilshire Advisors LLC

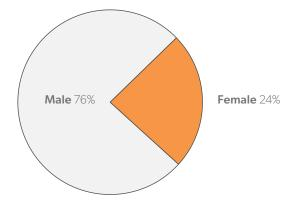
#### **RACIAL REPRESENTATION**

in Junior Consultants

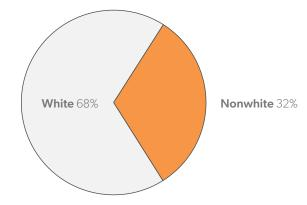


### **GENDER REPRESENTATION**

in Research Staff



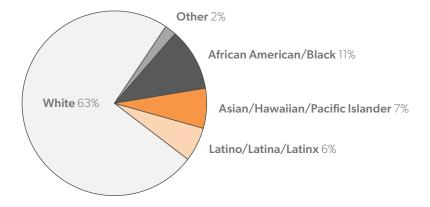
## **RACIAL REPRESENTATION**



Willis Towers Watson (WTW)

**RACIAL REPRESENTATION** 

Across Entire Staff



**RACIAL REPRESENTATION** 

Consulting/Research Staff Only

**GENDER REPRESENTATION** 

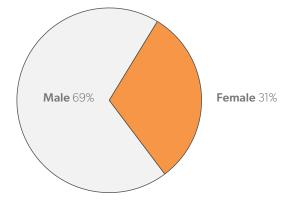
## Willis Towers Watson (WTW)

#### **RACIAL REPRESENTATION**

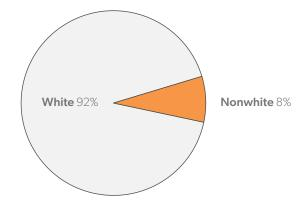
in Ownership

#### **GENDER REPRESENTATION**

in Senior Management



#### **RACIAL REPRESENTATION**



## Willis Towers Watson (WTW)

**GENDER REPRESENTATION** 

in Senior Consultants

**RACIAL REPRESENTATION** 

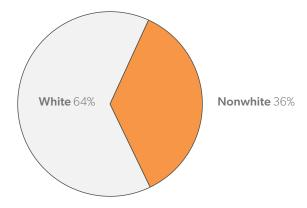
in Senior Consultants

**GENDER REPRESENTATION** 

## Willis Towers Watson (WTW)

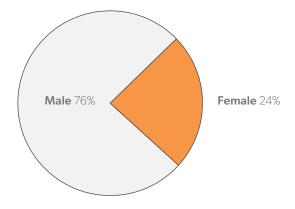
#### **RACIAL REPRESENTATION**

in Junior Consultants

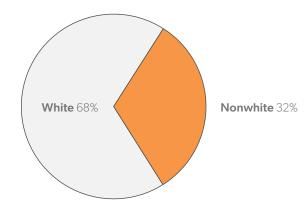


## **GENDER REPRESENTATION**

in Research Staff



#### **RACIAL REPRESENTATION**



## **5-YEAR PROGRESS**

This year, we want to present our findings at the half-decade mark a bit differently. With an assessment of the changes that firms who have committed to consistently reporting their data to us have made changes since we released our first survey. Our survey itself has changed in some ways. After receiving feedback each year, we've continued to refine our questions with the hope of gaining more clarity about what is driving change in the field and allowing us to reflect on what improvements can be made.


In each of the following firms' sections, we have created a then vs. now comparison of trends between demographic data reported in our first survey in 2018 and our most recent survey in 2022.

Below is a list of firms that have consistently provided their data over the last five years in hopes of fostering a culture of accountability and transparency across the field. We would like to thank each of them for leading the field with their continued commitment to improvement through transparency. We are hopeful that they will be able to use these comparative data to make meaningful changes within their firms:

Callan LLC Commonfund **Marquette Associates Meketa Investment Group** R.V. Kuhns & Associates, Inc. **Verus** Wilshire Associates Incorporated

We publish this recognizing both the opportunities and challenges that the last five years have presented the industry (all industries) with, including a global pandemic, the uprisings of racial and labor justice movements. We hope this year's survey continues to raise the standard of progress and consolidate methods that are being employed to get there.

Our decision to highlight the five-year contributors' data does not take away from newer firms that have committed to providing their numbers over the past few years. At their respective five-year marks, we will also be highlighting their data for reflection.

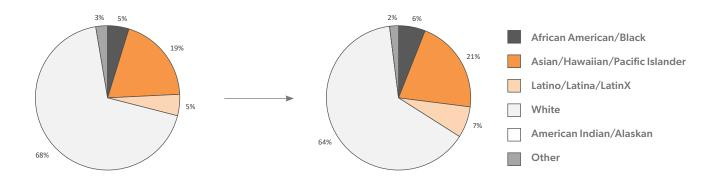


## 5-YEAR PROGRESS 2018 -> 2022

## Callan LLC

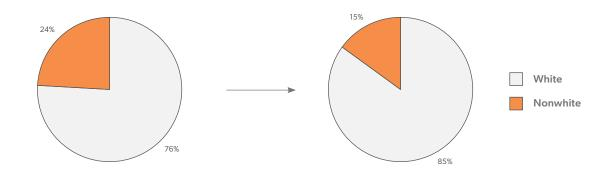
#### **RACIAL REPRESENTATION**

Across Entire Staff

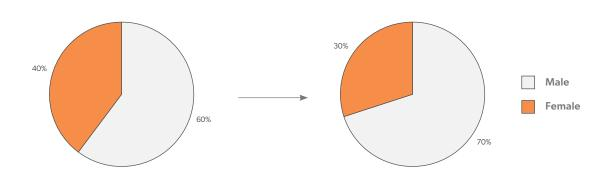


#### **RACIAL REPRESENTATION**

in Ownership



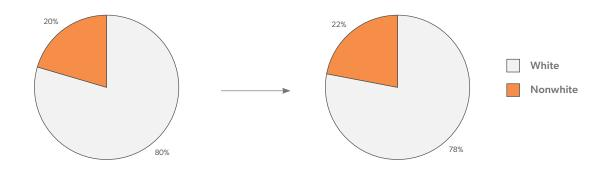
#### **GENDER REPRESENTATION**



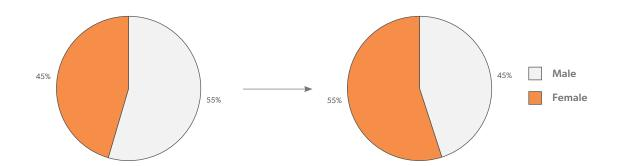
### Callan LLC

### **RACIAL REPRESENTATION**

in Senior Management



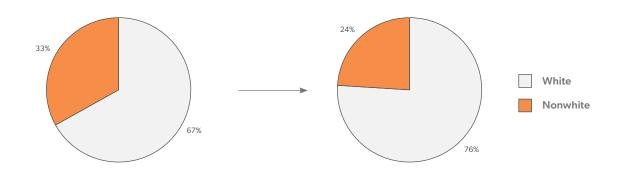
### **GENDER REPRESENTATION**



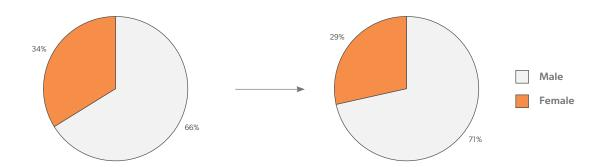
### Callan LLC

### **RACIAL REPRESENTATION**

in Consultants



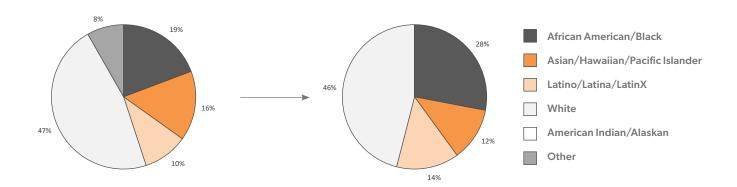
### **GENDER REPRESENTATION**



### Crewcial Partners

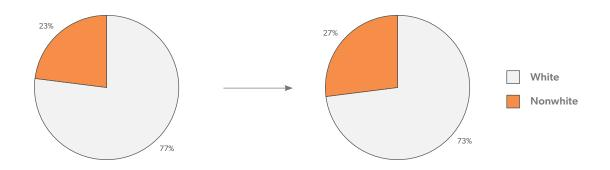
#### **RACIAL REPRESENTATION**

Across Entire Staff

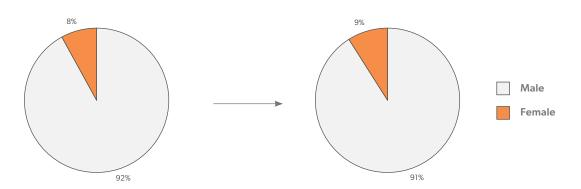


### **RACIAL REPRESENTATION**

in Ownership



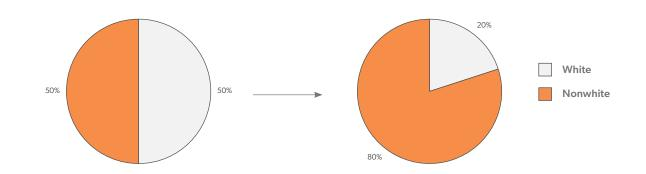
#### **GENDER REPRESENTATION**



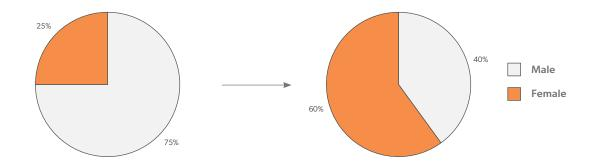
### Crewcial Partners

### **RACIAL REPRESENTATION**

in Senior Management



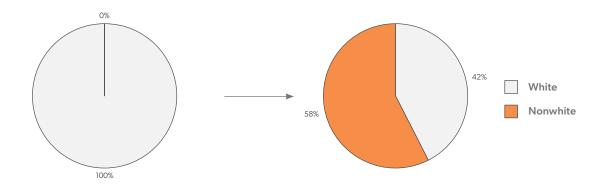
### **GENDER REPRESENTATION**



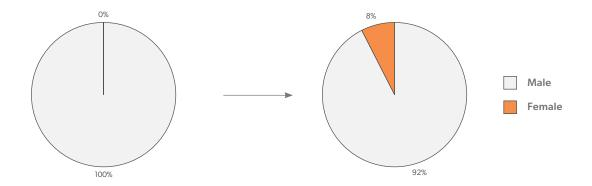
### Crewcial Partners

### **RACIAL REPRESENTATION**

in Consultants



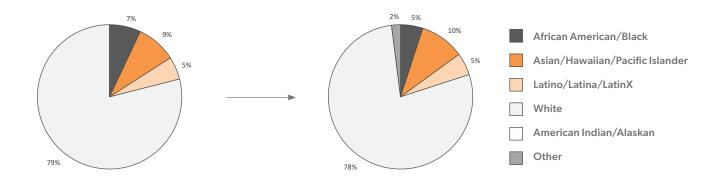
### **GENDER REPRESENTATION**



### Commonfund

#### **RACIAL REPRESENTATION**

Across Entire Staff



### **RACIAL REPRESENTATION**

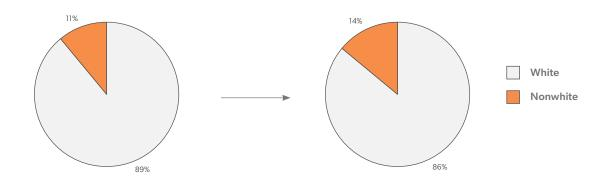
in Ownership

### **GENDER REPRESENTATION**

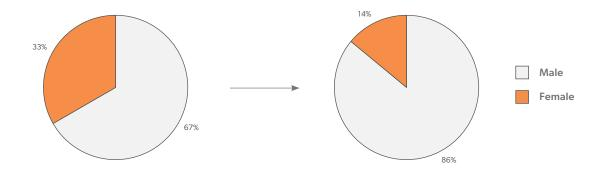
### Commonfund

### **RACIAL REPRESENTATION**

in Senior Management



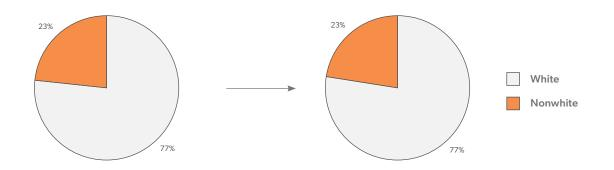
### **GENDER REPRESENTATION**



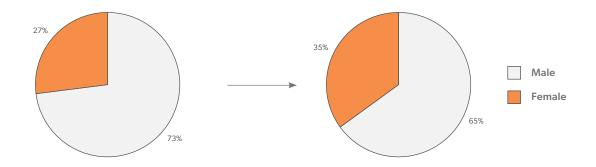
### Commonfund

### **RACIAL REPRESENTATION**

in Consultants



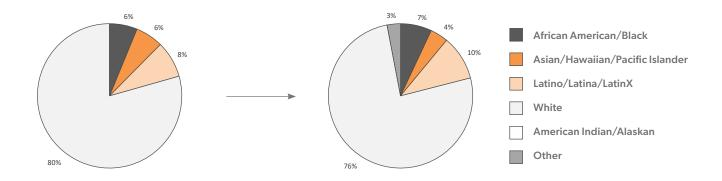
### **GENDER REPRESENTATION**



### Marquette Associates, Inc.

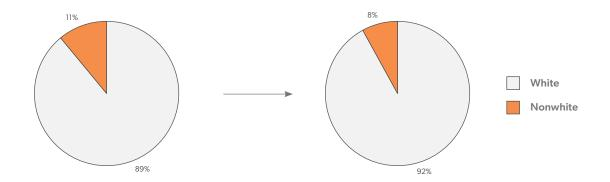
#### **RACIAL REPRESENTATION**

Across Entire Staff

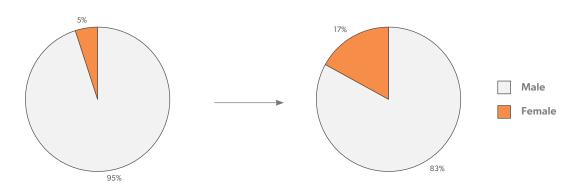


### **RACIAL REPRESENTATION**

in Ownership



#### **GENDER REPRESENTATION**



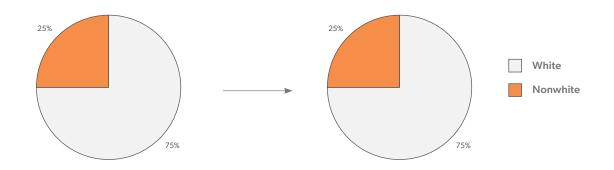
### **5-YEAR PROGRESS**

2018 ---> 2022

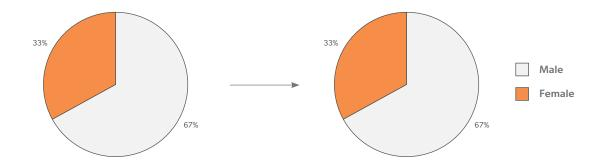
# Marquette Associates, Inc.

### **RACIAL REPRESENTATION**

in Senior Management



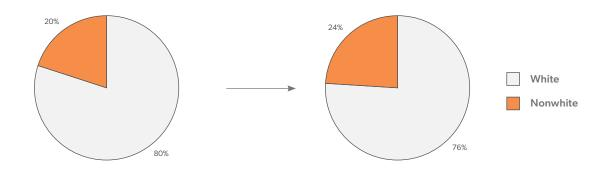
#### **GENDER REPRESENTATION**



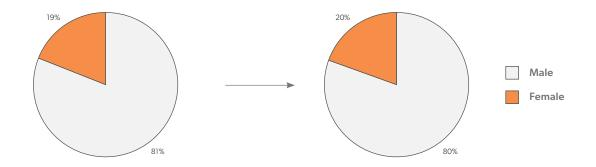
# Marquette Associates, Inc.

### **RACIAL REPRESENTATION**

in Consultants



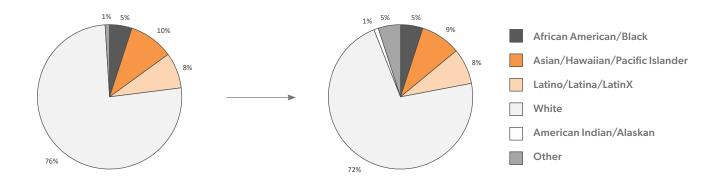
### **GENDER REPRESENTATION**



### Meketa Investment Group

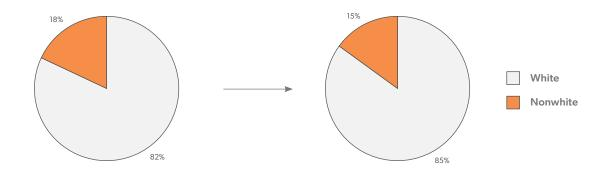
#### **RACIAL REPRESENTATION**

Across Entire Staff

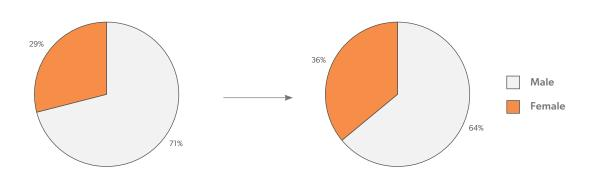


### **RACIAL REPRESENTATION**

in Ownership



#### **GENDER REPRESENTATION**



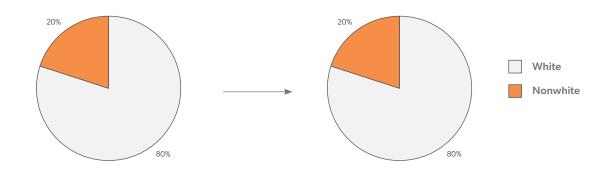
### **5-YEAR PROGRESS**

2018 ---> 2022

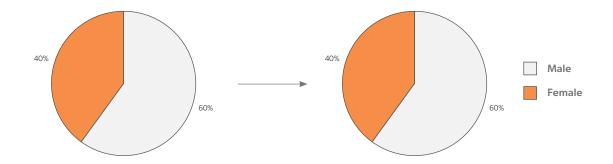
### Meketa Investment Group

### **RACIAL REPRESENTATION**

in Senior Management



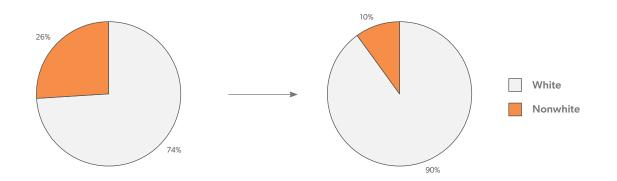
#### **GENDER REPRESENTATION**



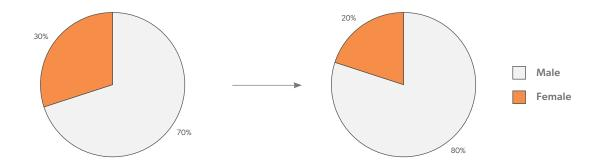
### Meketa Investment Group

### **RACIAL REPRESENTATION**

in Consultants



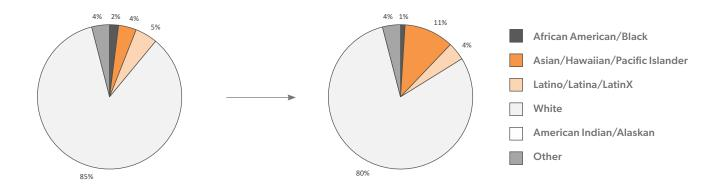
### **GENDER REPRESENTATION**



RVK, Inc.

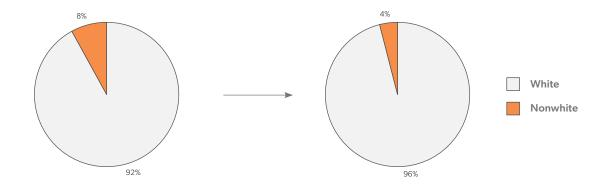
#### **RACIAL REPRESENTATION**

Across Entire Staff

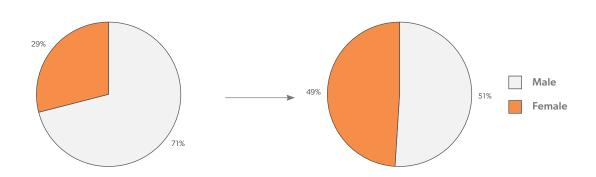


### **RACIAL REPRESENTATION**

in Ownership



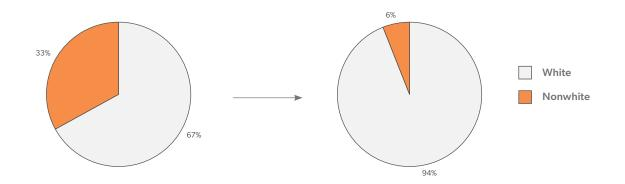
### **GENDER REPRESENTATION**



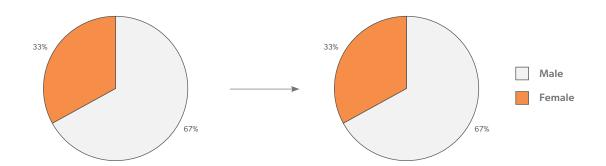
RVK, Inc.

### **RACIAL REPRESENTATION**

in Senior Management



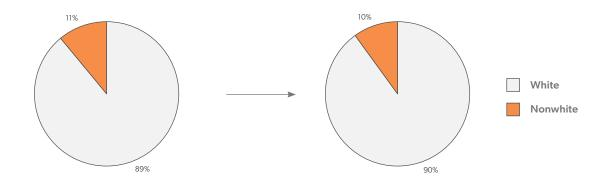
### **GENDER REPRESENTATION**



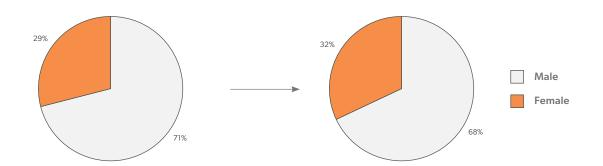
RVK, Inc.

### **RACIAL REPRESENTATION**

in Consultants



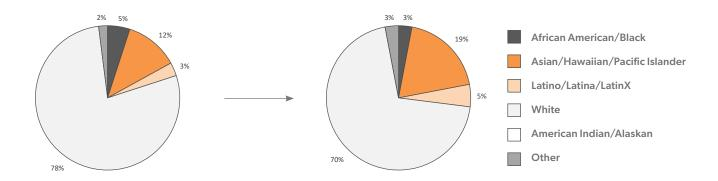
### **GENDER REPRESENTATION**



# Verus Advisory, Inc.

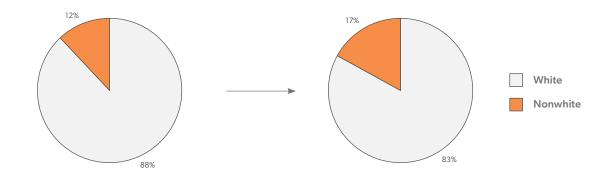
#### **RACIAL REPRESENTATION**

Across Entire Staff

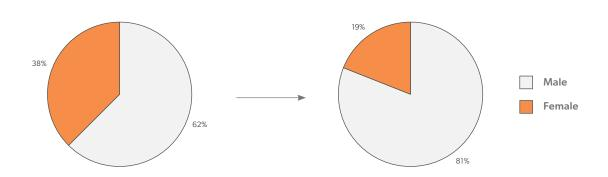


### **RACIAL REPRESENTATION**

in Ownership



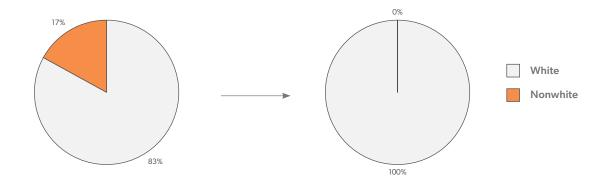
#### **GENDER REPRESENTATION**



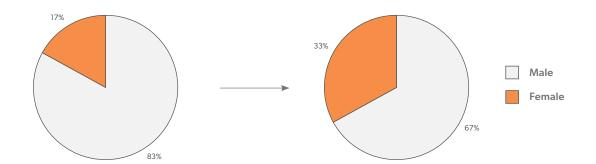
# Verus Advisory, Inc.

### **RACIAL REPRESENTATION**

in Senior Management



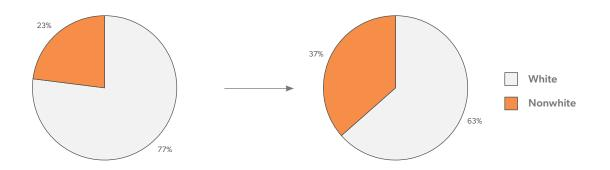
#### **GENDER REPRESENTATION**



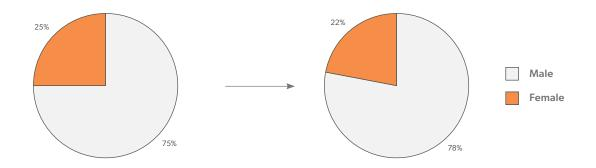
# Verus Advisory, Inc.

### **RACIAL REPRESENTATION**

in Consultants



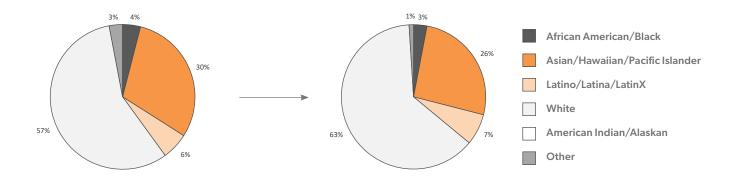
### **GENDER REPRESENTATION**



### Wilshire Advisors LLC

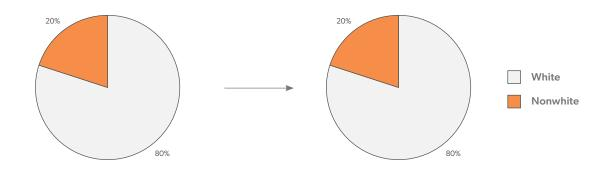
#### **RACIAL REPRESENTATION**

Across Entire Staff

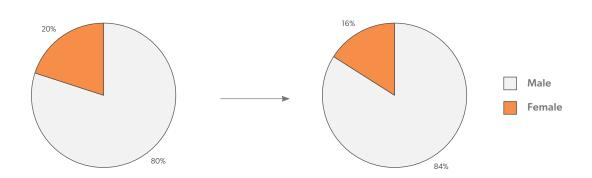


### **RACIAL REPRESENTATION**

in Ownership



#### **GENDER REPRESENTATION**



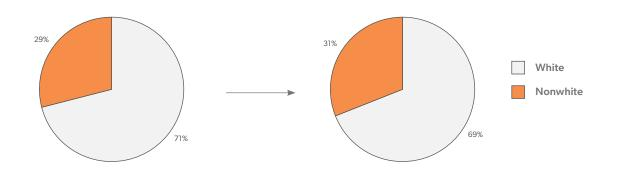
### **5-YEAR PROGRESS**

2018 ---> 2022

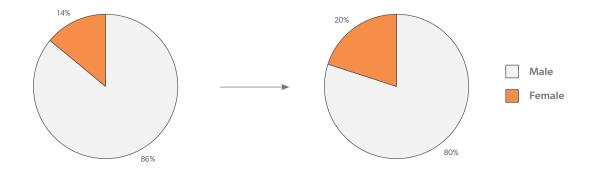
### Wilshire Advisors LLC

### **RACIAL REPRESENTATION**

in Senior Management



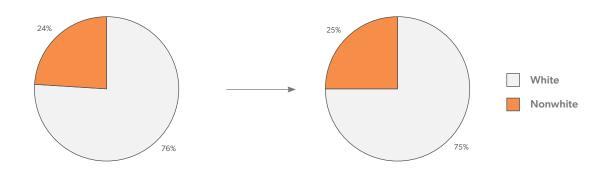
### **GENDER REPRESENTATION**



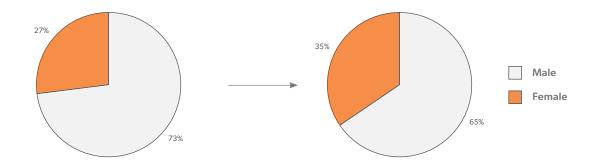
### Wilshire Advisors LLC

### **RACIAL REPRESENTATION**

in Consultants



### **GENDER REPRESENTATION**



### ABOUT DAMI.

About the Diverse Asset Managers Initiative (DAMI)

The Diverse Asset Managers Initiative is a nonprofit campaign to increase the absolute number of, and assets under management (AUM) by, diverse-owned asset management firms for institutional investors, with a specific focus on public, corporate, faith and labor union pension funds, as well as foundation and university endowments.

We advocate on behalf of financial services professionals, institutional investors, corporate and philanthropic board members, and trade associations committed to raising awareness among institutional investors about the benefits and opportunities of investing funds with diverse-owned asset management firms. From the perspective of DAMI,

the quest for diversity in asset management is, first and foremost, an issue of performance. Improved utilization of diverse-owned asset management firms also strengthens performance for investors.

Research shows that diverse-owned firms perform just as well as -- or even better than -- non-minority firms. Despite their performance, the fact remains that diverse-owned firms are still seriously underutilized. Alarmingly, firms owned by women and minorities manage just 1.3 percent of assets in the entire \$69 trillion asset management industry. It is in the best fiduciary interest of trustees and those who manage funds to address this issue of diversity in asset management.

